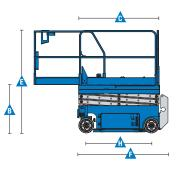



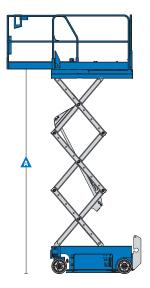
Self-Propelled Scissor Lifts

GS[™]-1530 & GS-1930

Specifications







Models	GS-1530		GS-1930	
Measurements	US	Metric	US	Metric
Working height maximum*	21 ft	6.57 m	25 ft	7.79 m
▲ Platform height maximum	15 ft	4.57 m	19 ft	5.79 m
A Platform height stowed	3 ft 2.2 in	.97 m	3 ft 3.5 in	1.00 m
⚠ Platform length - outside	5 ft 4 in	1.63 m	5 ft 4 in	1.63 m
extended	8 ft 4 in	2.54 m	8 ft 4 in	2.54 m
Slide-out platform extension deck	3 ft	.91 m	3 ft	.91 m
⚠ Platform width - outside	2 ft 5 in	.74 m	2 ft 5 in	.74 m
Guardrail height: fixed rails	3 ft 3 in	.99 m	3 ft 3 in	.99 m
fold down (CE)	3 ft 7 in	1.10 m	3 ft 7 in	1.10 m
Toeboard height	6 in	.15 m	6 in	.15 m
A Height-stowed: fixed rails	6 ft 5 in	1.96 m	6 ft 7 in	2.00 m
folding guardrails (CE)	6 ft 8 in	2.03 m	6 ft 11 in	2.11 m
rails folded	5 ft 8 in	1.73 m	5 ft 9 in	1.75 m
▲ Length-stowed	6 ft	1.83 m	6 ft	1.83 m
Length-stowed extended	9 ft	2.74 m	9 ft	2.74 m
♠ Width	2 ft 6 in	.76 m	2 ft 6 in	.76 m
♠ Wheelbase	4 ft 4 in	1.32 m	4 ft 4 in	1.32 m
▲ Ground clearance-center	2.4 in	.06 m	2.4 in	.06 m
 with pothole guards deployed 	.75 in	.02 m	.75 in	.02 m

Productivity

Maximum platform occupancy**	2	2	2	2
Lift capacity	600 lbs	272 kg	500 lbs	227 kg
Lift capacity - extension deck	250 lbs	113 kg	250 lbs	113 kg
Drive speed - stowed	2.5 mph	4.0 km/h	2.5 mph	4.0 km/h
Drive speed - raised	0.5 mph	0.8 km/h	0.5 mph	0.8 km/h
Gradeability - stowed***	30%		25%	
Turning radius - inside	zero	zero	zero	zero
Turning radius - outside	5 ft 1 in	1.55 m	5 ft 1 in	1.55 m
Raise / lower speed	16 / 29 sec	16 / 29 sec	16 / 25 sec	16 / 25 sec
Controls	proportional		proportional	
Drive	dual front whee	el .	dual front wheel	
Multiple disc brakes	dual rear whee		dual rear wheel	
Tires - solid non-marking	12 x 4.5 x 8 in	30 x 11 x 20 cm	12 x 4.5 x 8 in	30 x 11 x 20 cm

Power

Power source	24 V DC (four 6 V 225 Ah batteries) 24 V DC (four 6 V 225 Ah batteries)			
Hydraulic system capacity	3.75 gal	14.2 L	3.75 gal	14.2 L

Weight****

ANSI, CSA	2,575 lbs	1,168 kg	2,702 lbs	1,226 kg
CE indoor	2,718 lbs	1,233 kg	3,302 lbs	1,498 kg
AUS indoor	_	_	3,302 lbs	1,498 kg

Standards Compliance

ANSI A92.6, CSA B354.2, CE Compliance, AS 1418.10

^{*}The metric equivalent of working height adds 2 m to platform height. U.S. adds 6 ft to platform height.

*** CE/AUS markets: GS-1530 and GS-1930 are indoor use only-2 person maximum occupancy.

GS-1532 and GS-1932 are indoor/outdoor use-1 person maximum.

**** Gradeability applies to driving on slopes, see operator's manual for details regarding slope ratings.

^{****} Weight will vary depending on options and/or country standards.



Self-Propelled Scissor Lifts

GS[™]-1530 & GS-1930

Options & Accessories

Features

Standard Features

Measurements

GS-1530

- 21 ft (6.57 m) working height
- Up to 600 lbs (272 kg) lift capacity

GS-1930

- 25 ft (7.79 m) working height
- Up to 500 lbs (227 kg) lift capacity

Productivity

- 64 x 29 in (1.63 x .74 m) steel platform
- Fixed rail with chain entry gate
- Folding rails with half-height swing gate (CE)
- 36 in (.91 m) extension deck
- Dual front wheel drive
- SmartLink[™] 2 speed lift and proportional drive
- Universal 20 amp smart charger
- Rear recessed charger receptacle
- 25% gradeability
- Platform control with battery charge indicator and diagnostic display
- · On-board diagnostic system
- AC power to platform
- Lanyard attachment points
- Manual platform lowering valve
- Emergency stop at both platform and ground controls
- Rear wheel multiple disc brakes
- · Front wheel hydraulic dynamic braking
- Brake release
- Swing-out component trays
- Solid non-marking tires

Genie United States

Fax +1 (425) 883-3475

- Pothole guards
- Tilt level sensor with audible alarm
- Descent alarm
- Electronic horn
- Hour meter

Power

• 24 V DC (four 6 V 225 Ah batteries)

18340 NE 76th Street P.O. Box 97030 Redmond, Washington 98073-9730 Telephone +1 (425) 881-1800 Toll Free in USA/Canada +1 (800)-536-1800

Distributed By:

The Maltings Wharf Road Grantham NG31 6BH

Telephone +44 (0)1476 584333

Fax +44 (0)1476 584334 Email: AWP-InfoEurope@terex.com

Productivity Options • Folding rails with half-height swing gate • Platform swing gate, half-height Air line to platform Dual flashing beacons Motion alarm Automotive horn

Power Options

• Power inverter (120 V/60 Hz) (not available GS™-1932 CE)

• Biodegradable hydraulic fluid

- EE rating
- AGM maintenance-free batteries



Distributed By:

Effective Date: January, 2014. Product specifications and prices are subject to change without notice or obligation. The photographs and/or drawings in this document are for illustrative purposes only. Refer to the appropriate Operator's Manual for instructions on the proper use of this equipment. Failure to follow the appropriate Operator's Manual when using our equipment or to otherwise act irresponsibly may result in serious injury or death. The only warranty applicable to our equipment is the standard written warranty applicable to the particular product and sale and we make no other make no other wise or implied. Products and services listed may be trademarks, service marks or trade names of Terex Corporation and/or their subsidiaries in the USA and many other countries. Genie is a registered trademark of Terex South Dakota, Inc. © 2014 Terex Corporation. www.genielift.com GS30 0210L. Part No. 109377